## **Teachers' Feedback Report 2019-20**

0%

43%


No. of Teachers submitting feedback

No

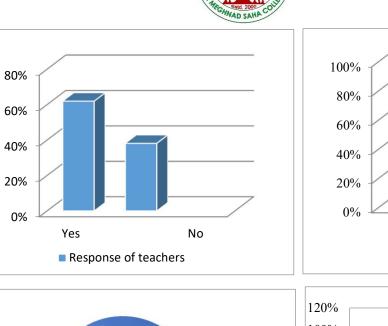
42

0%

## Question wise responses



0



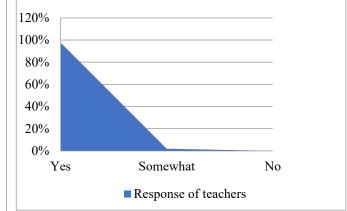
57%

■ Yes

■No

Somewhat

100% 80% 60% 40% 20% 0% Yes Somewhat No • Response of teachers





## © Dr. Meghnad Saha College

| The prescribed books   | are available i | n the Library in |                      |                      |
|--|-----------------|------------------|----------------------|----------------------|
| Sufficient numbers   |                 |                  |                      |                      |
| Yes  | 28              | 67%              |                      |                      |
| No   | 14              | 33%              | 67%                  | 100%                 |
|  |                 |                  | 33%                  |                      |
| The teachers have the freedom to adopt new techniques /      |                 |                  |                      | 50%                  |
| strategies of testing and assessment of students             |                 |                  | ■ Yes                |                      |
| Yes  | 40              | 100%             | No                   | 0%                   |
| Somewhat   | 0               | 0%               |                      | Les me. No           |
| No   | 0               | 0%               |                      | Response of teachers |
|  |                 |                  |                      |                      |
| ICT facilities are a   | adequate in th  | e classroom      |                      |                      |
| Yes  | 40              | 95%              | 100%                 |                      |
| Somewhat   | 2               | 5%               | 80% -                | 100%                 |
| No   | 0               | 0%               | 60% -                |                      |
|  |                 |                  | 40% -                | 50%                  |
| The college staff collectively brainstorms on resolutions to |                 |                  |                      | 30%                  |
| provide effective learning                                   |                 |                  | 20% -                |                      |
| Yes  | 41              | 99%              | 0% Yes Somewhat No   |                      |
| Somewhat   | 1               | 1%               | Response of teachers | Les So. to           |
| No   | 0               | 0%               |                      | Response of          |

| The college puts equal emphasis on academics as well as sports |    |     |  |  |  |  |
|--|----|-----|--|--|--|--|
| Yes  | 32 | 76% |  |  |  |  |
| Somewhat   | 10 | 24% |  |  |  |  |
| No   | 0  | 0%  |  |  |  |  |

0

No

0%

| The college staff has good knowledge in their areas of teaching |    |      |  |  |  |  |
|---|----|------|--|--|--|--|
| Yes   | 40 | 100% |  |  |  |  |
| Somewhat  | 0  | 0%   |  |  |  |  |
| No  | 0  | 0%   |  |  |  |  |

